

Time Based Graph Mining to Detect Insider Threats

Niraj Rajbhandari, Advisor: Dr. William Eberle Department of Computer Science, Tennessee Tech University

ABSTRACT

- Insider threats such as sabotage, theft, espionage, fraud and competitive advantage are accomplished by abusing access to the organization's network, system or data, theft of materials and mishandling of physical devices and negatively affects the confidentiality, integrity or availability of the organization's information system.
- We try to identify anomalous insider activity which can be malicious in the email communication of the organization.
- We use graph mining approach that incorporates the time element of the email communication to identify these anomalous instances.

RESEARCH OBJECTIVE

• The aim of this work is to mine the graph that represents email communication in an organization to identify suspicious activities in the communication.

INSIDER THREATS

- Threats from authorized users:
 - Compromise the network
 - Deliberate malicious exploitation or destruction of data
- Difficult to distinguish from normal behavior
 - Hampered the organization's business activities
- Different strategies available to tackle
 - Access control frameworks
 - Anomaly detection strategies
 - Expert-informed suspicious behavior classifiers

DATASET

- Publically available Enron Corpus Dataset [2]
- 600,000 emails from 149 employees
- Used SQL dump version of the dataset [3]
- 4 Data Tables: employeelist, message, recipientinfo, and referenceinfo
- Do not use *referenceinfo* table

DATA PREPROCESSING

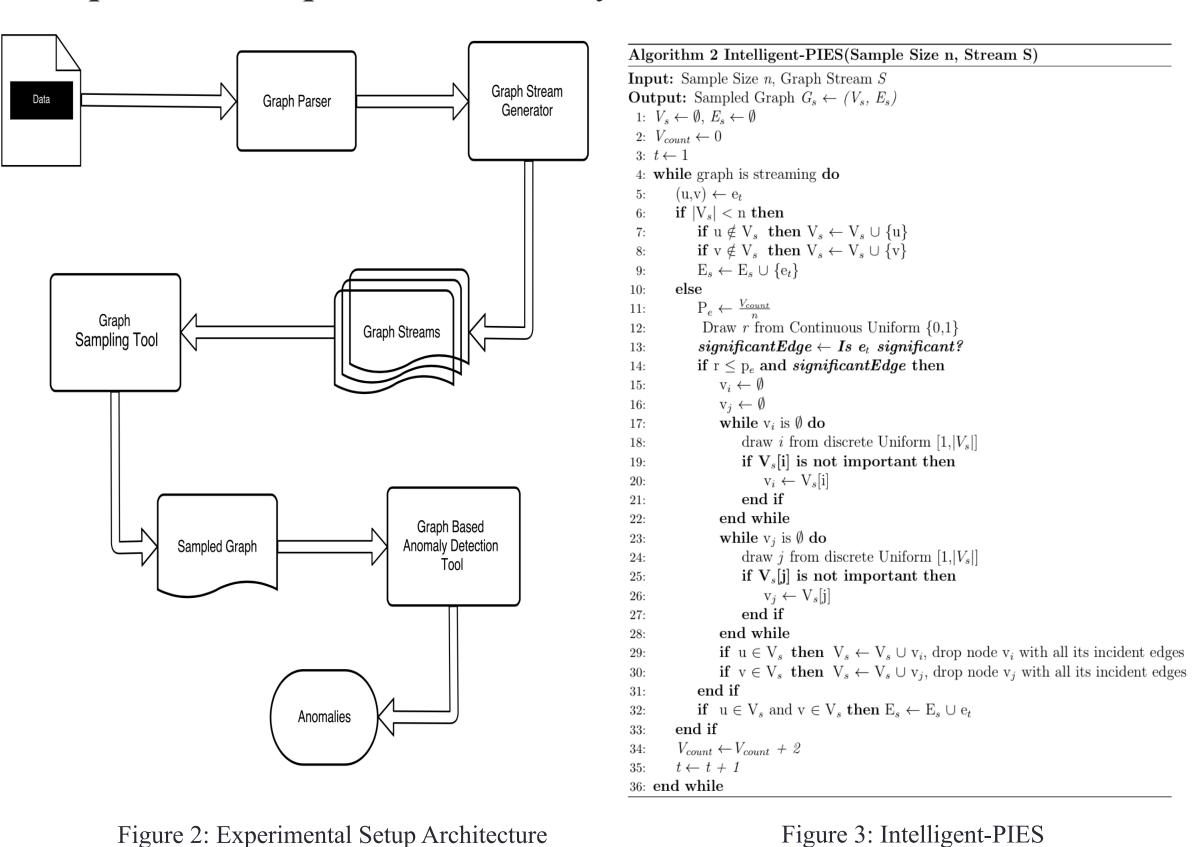
- Added a fifth table, *link_forwarded_message* which links the forwarded message to its original message.
- Divided the timestamp of email communication into **date** and **time** component.
- Further divided date component into two groups: weekday, and weekend
- Further divided **time** component into 6 buckets with 4 hours in each bucket: *early-morning, morning, afternoon, evening, night,* and *late-night*

SENDER sends is MESSAGE EMPLOYEE is on receives during original weekdays RECEIVER afternoon is EMPLOYEE

Figure 1: Graph representation of email communication

EXPERIMENTAL SETUP

- Convert the parsed graph into a graph stream
- Mine the stream to identify the suspicious activities
 - Uses window-based approach
 - Creates a "scaled-down" sample
 - Identify anomalies in the sampled graph for each window
- Sample Size: 16% of original graph
- For different components: Graph Parser, Graph Stream Generator, Graph Sampler, and Graph Based Anomaly Detection Tool^[1]



EXPERIMENTAL RESULTS

- Able to detect 3 different anomalous instances
- Identified suspicious activity of "vice-president" of the company sending email to the "in-house lawyer" at an unusual time, i.e. late at night (around 4 in the morning).
- One instance identified was False Positive.
 - Just a normal communication with "in-house lawyer" during regular office hour is flagged as anomaly

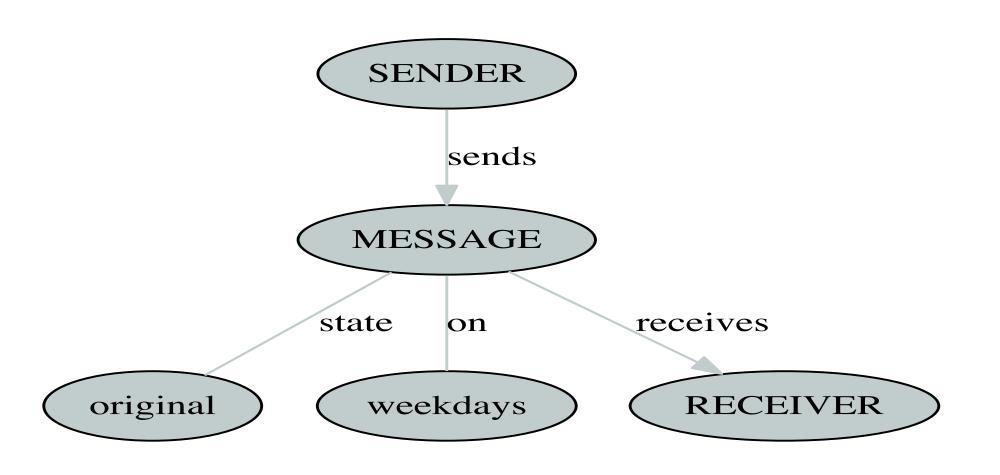


Figure 4: Normative Pattern from Sampled Graph

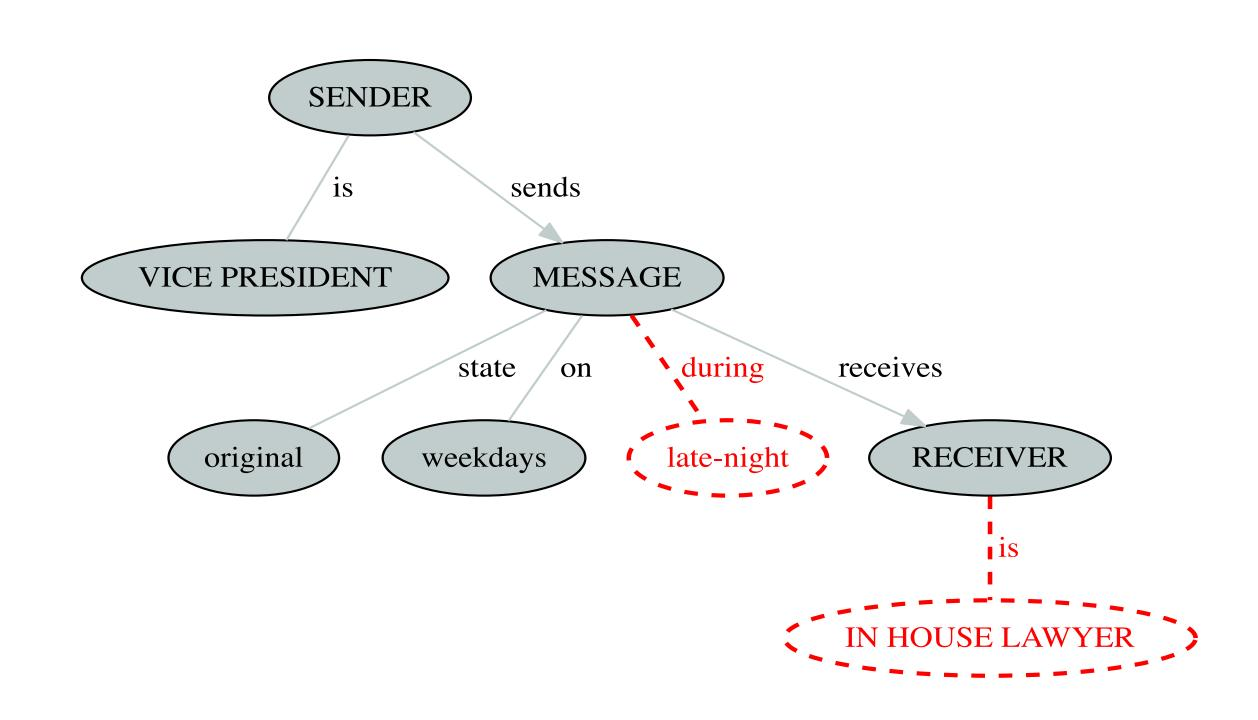


Figure 5:Suspicious activity with respect to the time element

CONCLUSION

- Able to identify suspicious activity with respect to the time element of email communication
- Able to identify anomalous instances from a very small sample of the original graph
- Smaller processing time to detect anomalies
 - Because of smaller sampled graph to process.

FUTURE WORKS

- Integrate the sentiment of the email content into the graph
- Identify suspicious activity from the email content
- Perform experiments on different sample size to identify the tradeoff between processing time and loss in accuracy

REFERENCES

1.Eberle, William and Holder, Lawrence. "Discovering structural anomalies in graph-based data." In "Data Mining Workshops, 2007. ICDM Workshops 2007. Seventh IEEE International Conference on," pages 393–398. IEEE, 2007.

2. https://www.cs.cmu.edu/~enron/

3.<u>http://www.ahschulz.de/enron-email-data</u>

4.MONDAL, S. AND BOURS, P. 2016. Combining keystroke and mouse dynamics for continuous user authentication and identification. Identity, Security and Behavior Analysis (ISBA), 2016 IEEE International Conference on 1-8.